







WHITEBOARD.FI

WHITEBOARD.fi

a Kahoot! company



a Kahoot! company

Latest release: April 29th 2021



🐸 JOIN CLASS







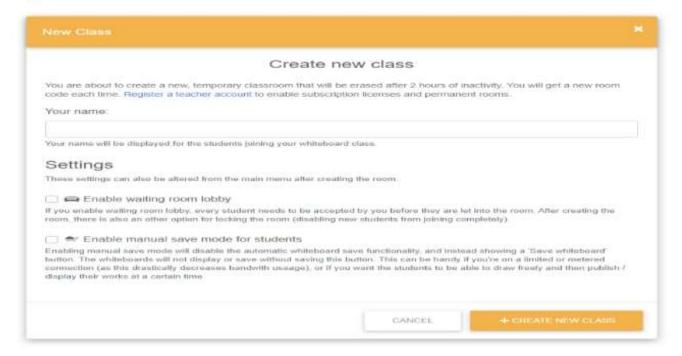
Create A Class

Starting a new class on Whiteboard.fi is fast and easy. To start a new class, navigate to https://whiteboard.fi and click on **New class**.



Create A Class

After clicking on New class, a modal window will pop up.



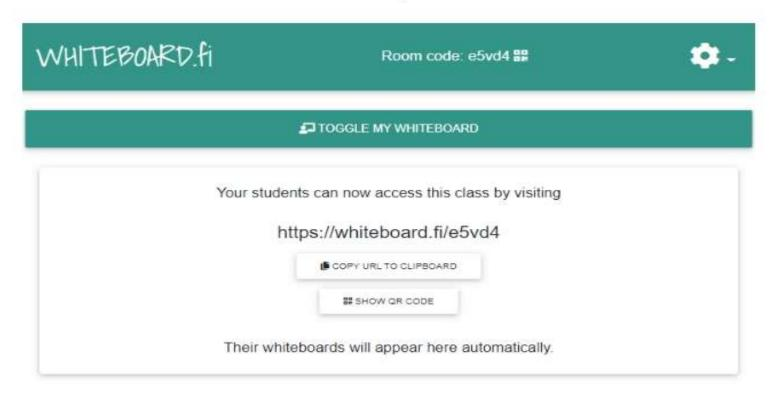
The form asks for the following details:

Your name

Your name will be displayed for the students joining your whiteboard class.

Create A Class

Enter the details into the form, and click on **Create new** class. Your class is now ready!



Join A Class

Joining a class via room code

- 1. Go to https://whiteboard.fi
- 2. Click on "Join class".



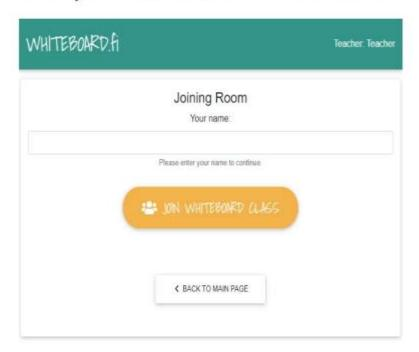
3. Enter the room code and click on Join class.



4. Enter your name and click on Join Whiteboard class.

Joining a class via URL

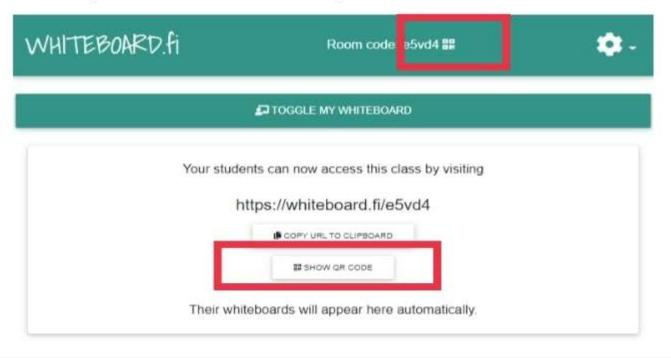
- 1. Navigate to the URL provided by the teacher.
- 2. Enter your name, and click on Join Whiteboard class.

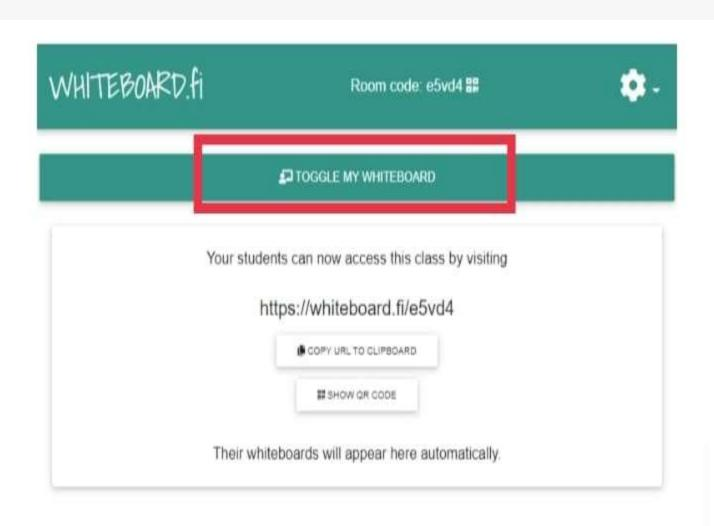


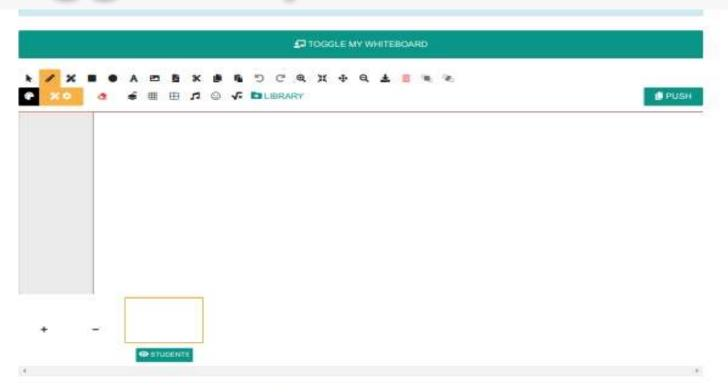
3. Participate!

Join A Class

You can also share the URL as a QR code, which students can scan with their mobile devices. To open the QR code, either click on the icon next to the room code, or on the "Show QR code" button.







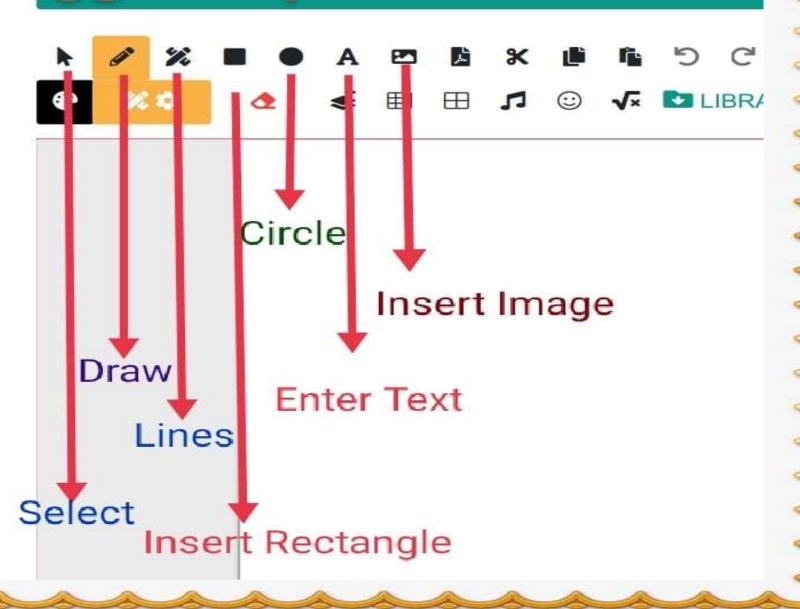
Your students can now access this class by visiting

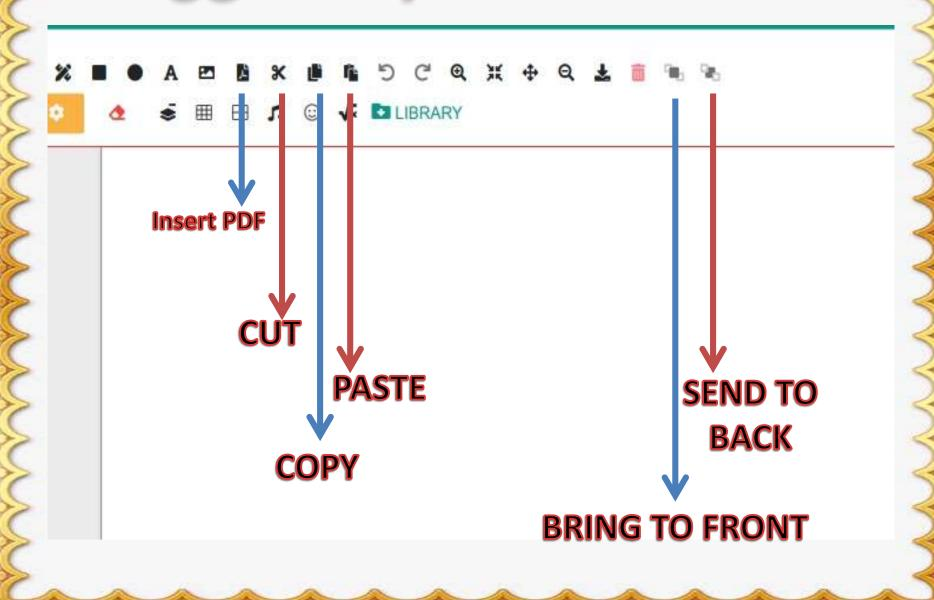
https://whiteboard.fi/t2277

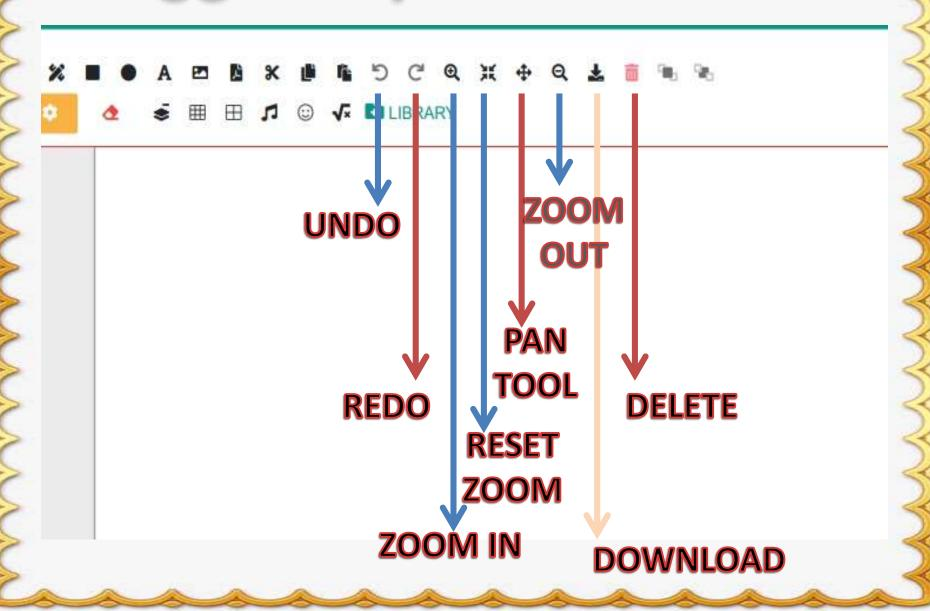
● DOPY URL TO CLIPSOARD

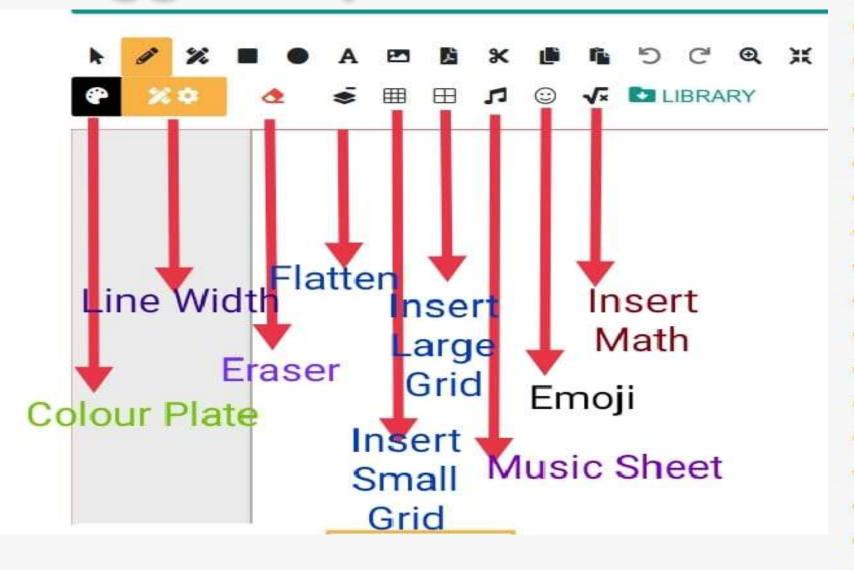
SHOW OR CODE

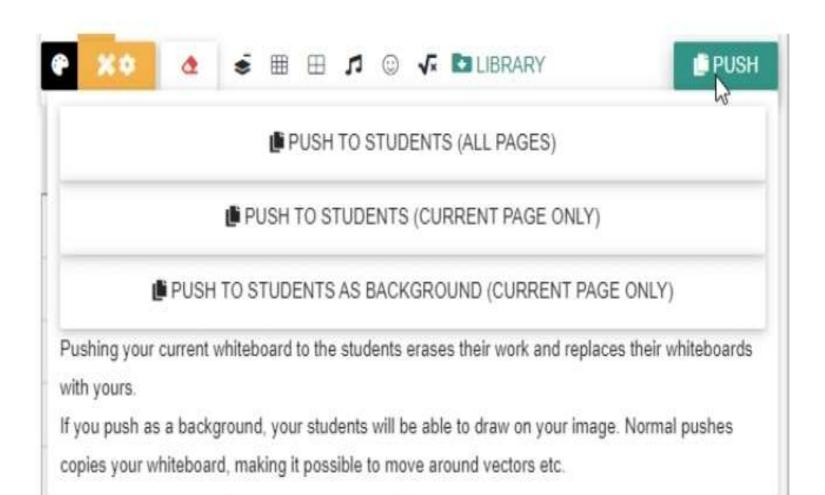
Their whiteboards will appear here automatically.



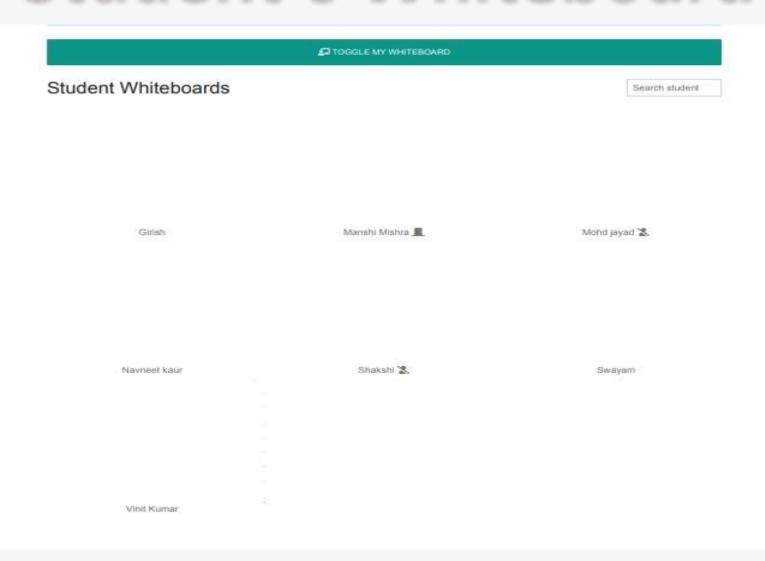








Student's Whiteboard



Student's Whiteboard

Student Whiteboards

Girish



Closed door icon

Navneet kaur

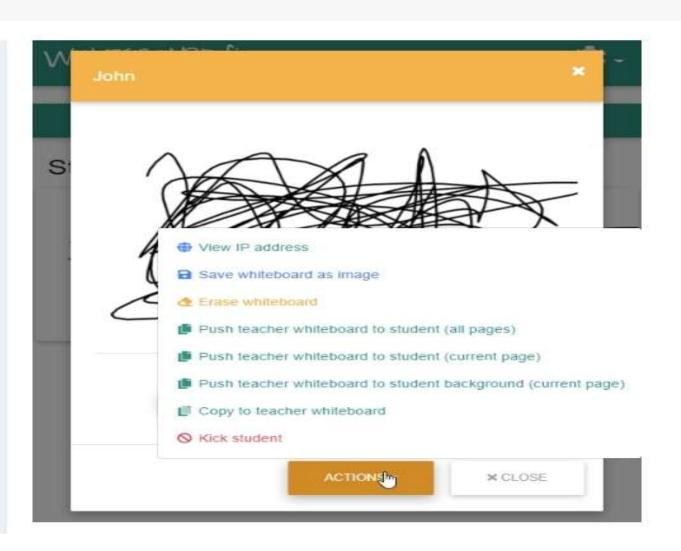
Vinit Kumar



Shakshi 🛣

User with a slash icon

Student's Whiteboard



SETTINGS ICON

WHITEBOARD.fi



a Kahoot V company

Room code: d3vze ##

- Enable waiting lobby
- Lock room
- Enable manual save mode for students
- Hide student names
- Clear all student whiteboards
- Save all whiteboards as PDF
- Invite co-teacher
- × Close room

Instant Access

Setting up a new class whiteboard is lightning fast! No registration or logins needed!

Access Control

You have full control of who enters your room by using the waiting lobby. There is also an option to lock your room after your class has started, preventing new users from joining.







Device Independent

Works on any device - no installation or downloads needed.





Ask a question, and let the whole class answer by using Whiteboard.fi. This way you will activate the whole class, and everybody gets the opportunity to answer!

Versatile Tools

Insert images, backgrounds, arrows, shapes and texts! There are many different, versatile tools available

Math

Insert math symbols, expressions or equations easily using the math editor, where you can type using a graphical interface or insert LaTeX code



Push Whiteboards



Easily send your current whiteboard to all students! You can upload an image, and let your students draw on it, make annotations or arrange items.

Emojis



Including over 1000 emojis that can quickly be inserted into the whiteboard.

Privacy



No personal information is shared with third parties. Everything is deleted after the room is closed.

Save Whiteboards



You can easily save all your student whiteboard images as a PDF file that can be saved locally to your device.

Some ways to use Whiteboard.fi:

You can use Whiteboard.fi the same way as you use mini whiteboards in class. Here are some ways to use whiteboard.fi:

- Translation
- Picture to word: Show a picture and students have to write the word in the target language or write a sentence about the picture.
- Brainstorm words related to a topic: Students can only see their boards and the teacher's board. However, you can share your screen and show all the students' answers. I would advise to click on 'hide names' to protect students' identities before sharing your screen.
- Grammar: Whiteboard.fi is a great tool for working on grammar (tenses, prepositions, articles, agreement, etc.).
- Spelling
- Work on numbers: Math problems and phone numbers, for example.
- Ask the students to write a sentence using specific vocabulary or a grammar point
- > Quiz
- Unjumble the sentence
- Listening exercise:
 - Gist of it: You speak on a topic and students jot down any pieces of information they understood.
 - Delayed dictation: The teacher says a sentence and the students have to translate it. Ask
 them to wait 10 seconds before they can write anything. You can make noises during
 these 10 seconds so students will have to really concentrate to remember the sentence.
 - Spot the intruder: Share a text with the students, read it and add new elements to it.
 Students have to spot the added words/info and write this down on their board.
 - Spot the error: Share a text with the students and read it but change some of the
 information. Students have to spot the changes and write them down on their boards.

And many more!

